

nmma.org

ECONOMIC SIGNIFICANCE OF RECREATIONAL BOATING IN

FLORIDA

CONGRESSIONAL DISTRICT 18

Number of Recreational Boats*

52,662

Recreational Boating Industry Businesses

196

Total Jobs

4,547

Annual Recreational Boating-Related Spending

\$241.1 MILLION

TOTAL ANNUAL **ECONOMIC IMPACT**

\$619.9 MILLION

RECREATIONAL BOATS IN FL-18

RECKEATIONAL BOATS IN		
TOTAL BOATS*		40,764
REGISTERED BOATS		40,764
Power boats		34,941
PWCs		4,101
Sailboats		1,167
Other Boats		555
HOUSEHOLDS PER BOAT		7.1

POWER BOATS 86%





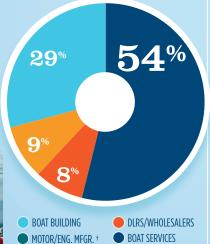




RECREATIONAL BOATING **CREATES JOBS IN FL-18**

TOTAL BOATING JOBS	> 2,	,934
Boat Building		834
Motor / Engine Mfgr.		12
Accessory / Supplies Mfgr.		266
Dealers / Wholesalers		238
Boat Services	1	,584

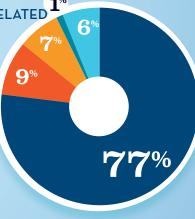




ACC./SUPPLIES MFGR.

RECREATIONAL BOATING-RELATED 1% **BUSINESSES IN FL-18 TOTAL BUSINESSES** 410 Boat Building 24 Motor / Engine Mfgr. Accessory / Supplies Mfgr. 30 Dealers / Wholesalers 37 **Boat Services**





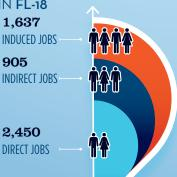
BOAT BUILDING MOTOR/ENG. MFGR. ACC./SUPPLIES MFGR.

DLRS/WHOLESALERS BOAT SERVICES

ESTIMATED JOBS IMPACT OF RECREATIONAL BOATING-RELATED SPENDING IN FL-18

EST. TOTAL JOBS	4,992
EST. TOTAL LABOR INCOME	\$208.2
Est. Direct Income	\$86.4
Est. Indirect Income	\$50.1
Est. Induced Income	\$71.7





RECREATIONAL BOATING **INDUSTRY SALES IN FL-18**

Boat Building	\$215.2
Motor / Engine Mfgr. Accessory / Supplies Mfgr.	\$7.1 \$53.5
TOTAL MFGR. SALES	\$275.8
Dealers / Wholesalers	\$117.9
Boat Services	\$518.1
TOTAL RETAIL & SERVICES SALES	\$636.0
POLIT DUMINING PURCHAN	IOLECALEDO

BOAT BUILDING MOTOR/ENG. MFGR.

DLRS/WHOLESALERS BOAT SERVICES

ACC./SUPPLIES MFGR.



^{*} Total boats are registered boats as reported by states to the USCG.